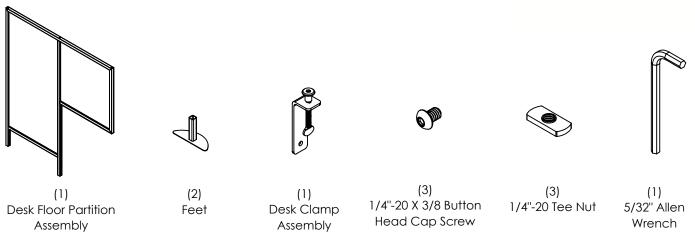
Desk to Floor Partition / DFPX-5747-XXInstruction Sheet

instruction Sheet

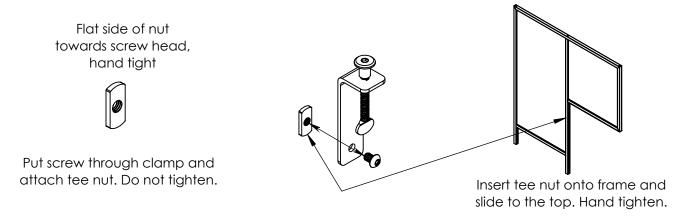
Step 1: Remove and unpack carton contents.



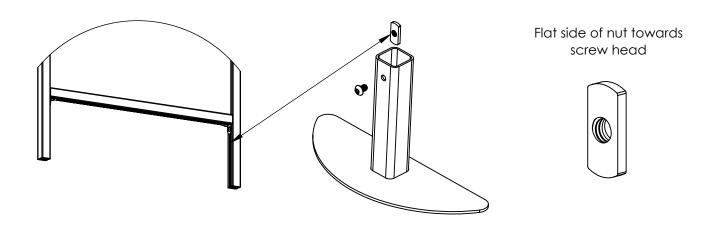


Step 2: Attach Desk Clamp Bracket:

- Lay Desk Floor Partition assembly on a padded surface.
- Insert Clamp assembly with hardware as shown.

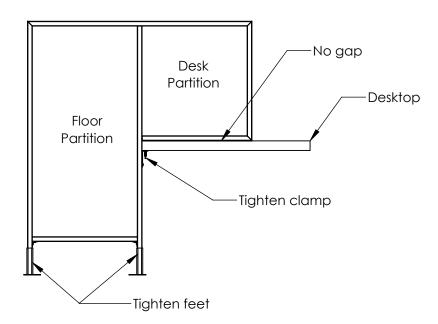


Step 3: Pre-assemble screw and tee nut onto foot as shown, slide foot onto frame and hand tighten.





Step 4: Position the Desk to Floor Partition on the desk or table at the desired location. Tighten screws and adjust feet as necessary for a level and secure installation.



Step 5: Recycle all packing materials in accordance with local regulations.